# Digital Input Series

## 2 x 30 Watt Digital Input Class D Audio Amplifier Board & DAC - TAS5756 (AA-AB32255)



### **Key Features:**

- Output Power
- 30W@ 4Ohm 19V DC THD+N 10%
- ·High Performance DAC
- ·I2S Input Supported
- ·3-Wire Digital Input (No MCLK Required)
- ·44.1kHz-48kHz Sample Rate
- ·16Bit/24Bit Resolution
- ·Net Weight: 58g/ 0.13 lbs (±10%)
- Size: 3.6 x 2.7 x 0.72 inches

### **Distributors:**













All these boards are per-tested with our power supply solution to comply with FCC and CE. For all customers who need those information, please contact our distributor or Sure Electronics. RoHS compliant will need an MOQ of 1000pcs per order.

### Ready for:



### **Contact info**

• Email: info@sure-electronics.com



### **Electrical Specifications**

Specifications typical @  $+25^{\circ}$ C, Powered by 19V DC, unless otherwise noted. Specifications subject to change without notice.

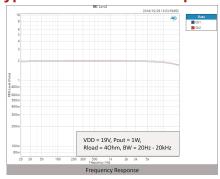
Parameter(s)	Conditions	Min.	Тур.	Max.	Unit (s)
	J2/J4 (Power Adapter/Power Supply)	10	19	24	VDC
Power Supply	J3 (Battery, powered by WONDOM BCPB Series)	14	-	21	VDC
Idle Power	SD Floating	0.71	0.75	0.81	W
Maximum Current	30W @ 4Ohm	-	3	-	Α
Efficiency	30W @ 4Ohm (Only the amplifier)	-	90	-	%
Minimum Load Impedance	-	-	4	-	Ω
Switching Frequency	SD Floating, 8 x Fs, LRCK = 48kHz	-	384	-	kHz

### **Audio Performance**

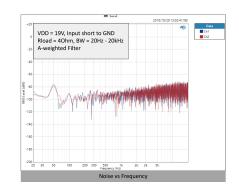
Specifications typical  $@+25^{\circ}$ C, Powered by 19V DC, unless otherwise noted. Specifications subject to change without notice.


Parameter(s)	Conditions	Min.	Тур.	Max.	Unit(s)
Gain	Can be adjusted to -100dB with WONDOM Volume Control Board	-	28	-	dB
Output Power	@4Ω THD+N 10%	-	30	-	W
Bandwidth @ ±3dB	@4Ω	20	-	20k	Hz
THD	@4Ω, 1W, 1kHz	-	0.05	-	%
Output Noise Level	A-weighting	-	80	-	μV
SNR	THD+N <1%, A-weighting	-	102	-	dB

### **Typical Performance Graphs**









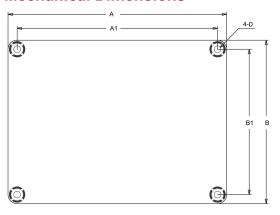
### **Analog Input**

For customer who wants analog input, we provide following ADC board for easy connection.

SKU	Description
AA-AB41161	CS5343 Analog to I2S Decode Board

All parameters were tested with Rohde & Schwarz UPV audio analyzer (AES17 filter enabled) and Audio Precision AUX0025 filter. For authorized distributors and OEM customers who need more detailed performance graphs and parameter settings, please send an inquiry e-mail to us. (Not available for retail customers)

### **Mechanical Dimensions**



	A	A1	В	B1	D
Dimensions	(inch/mm)	(inch/mm)	(inch/mm)	(inch/mm)	(inch/mm)
	3.6/91.44	3.3/83.82	2.7/68.58	2.4/60.96	0.14/3.60

### Notes:

- · All dimensions are typical in inches (mm)
- Tolerance x.xx =  $\pm 0.02$  ( $\pm 0.50$ )

Height: 0.72inch/18.4mm (±10%)

### Notes:

- 1. The output power is rated at the condition THD+N 10%,1kHz sine wave.
- 2. Stresses beyond the power supply range maximum ratings may cause permanent damage. Please connect to the power supply within range.
- 3. This amplifier is equipped with complete protection circuit, such as Over Temperature, Overcurrent, Clock Error, DC and Short-Circuit Protection.
- 4. None typical load may cause rating power reduction.
- 5. Dimensions mean length and width of PCB only, excluding excessive part out of the PCB outline.
- 6. All parameters were tested with Rohde & Schwarz UPV audio analyzer (AES17 filter enabled), ApX 515 audio analyzer and AP AUX-0025 filter. Linear Power Supply units were used for testing.
- 7. Sure Electronics promises all standard products life cycle more than 5 years. Sure Electronics reserves the right to update the version without notice. All the products sent to retail customers are the latest version. We will provide back-to-order service (100 Pieces MOQ needed) for our distributors in 5 years.
- 8. Suggested power supply solution: Huntkey HKA03619021-8C 19V 2.1A 40W AC/DC Power Adapter (PS-SP11504) If you have other power supply requirements, please feel free to contact us.
- 9. This audio amplifier board supports and only supports 3.3V Logic level.

# Connections J2 J4 J3 J5 Volume Control J5 PH-4POS-2mm Standard to connect to conn

Standby Control J12 Terminal Block RJ128

 Pin
 Definition

 1
 STBY

 2
 GND

Short circuit STBY and GND to make standby active.

### J5 PH-4POS-2mm It is recommended to connect with our Rotary Potentiometer Board(AA-AB41152) to realize the volume control function.

 Pin
 Definition

 1
 3.3V

 2
 GND

 3
 SCK

### **Power Supply**

- Power Adapter J2 DC Jack 5.5mm/2.5mm
- Power Supply J4 Terminal Block RJ128

Pin	Definition
1	GND
2	VCC

 Lithium Battery J3 PH-4POS-2mm

Pin	Definition	
1	BATT+	
2	BATT+	
3	BATT-	
4	BATT-	

### I<sup>2</sup>S Input

·J1 PH-6POS-2mm

Pin	Definition	
1	MCLK (Optional)	
2	3.3V	
3	GND	
4	SDATA	
5	BCLK	
6	LRCK	

### **Analog Output without amplification**

·Normal Stereo DAC Analog Output without Amplification J6 PH-4POS-2mm

Pin	Definition
1	SIG1(Right)
2	GND
3	SIG2(Left)
4	NC

### **Analog Output with Amplification**

 Analog Output with Amplification J10, J13 Terminal Block RJ128

	Pin	Definition
J10	1	OUT1-
310	2	OUT1+
J13	1	OUT2+
	2	OUT2-

 Analog Output with Amplification J11 XH-6POS-2.54mm

Pin	Definition
1	OUT2+
2	OUT2-
3	NC
4	NC
5	OUT1-
6	OUT1+

# Sure Electronics Make Your Audio Application Simple!

SDA

www.wondom.com

Mail: store@sure-electronics.com

Skype: surewebstore

www.sure-electronics.com

NO.9, Weidi Road, Xianlin University City, Qixia District, Nanjing, Jiangsu Province, P.R.C